1210 Van Street



Penthouse Modifications

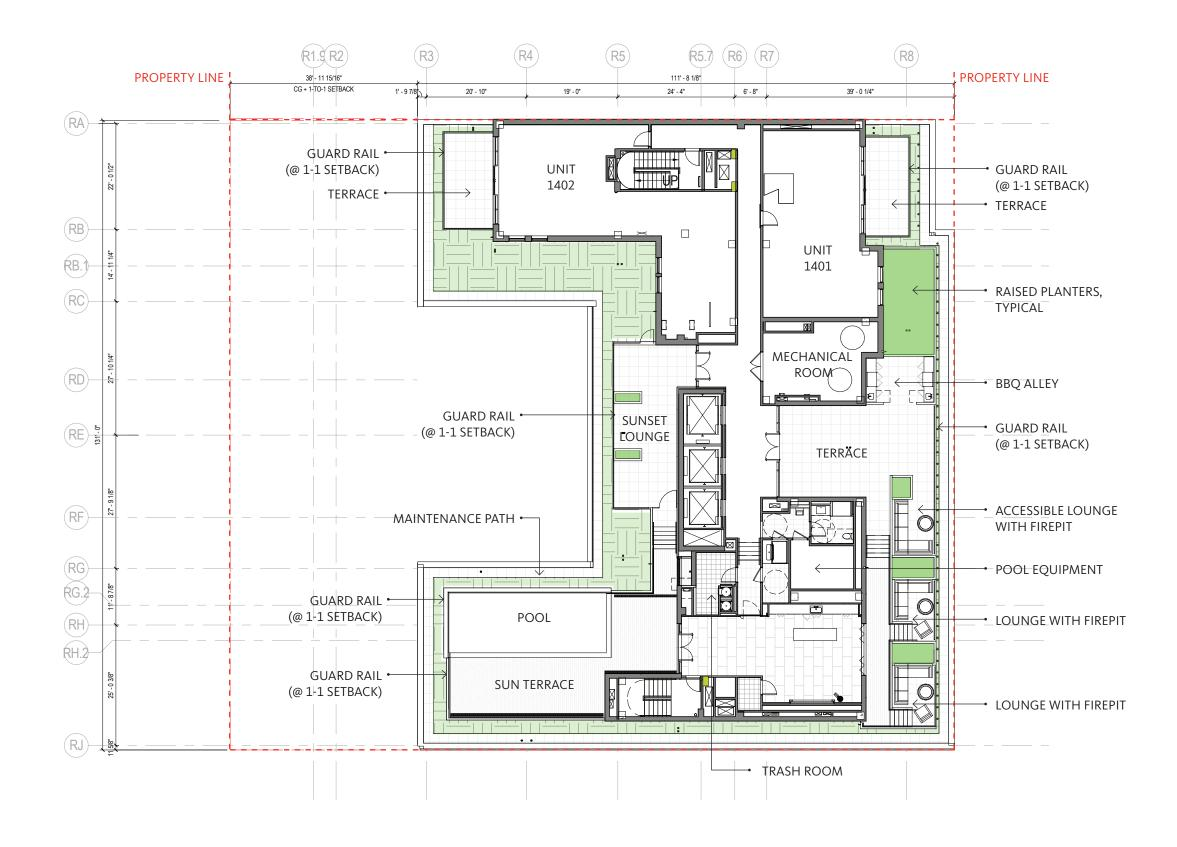
Zoning Commission ZC Case No 15-23A

Residential Building February 07, 2018

Monument Reality



Plan Proposed Layout Diagram for Penthouse (Level 14)



Monument Realty | 1210 Van Street Residential

Washington, DC | 07 February 2018 | 2 | ©2018 Gensler. All rights reserved.

Zoning Data:

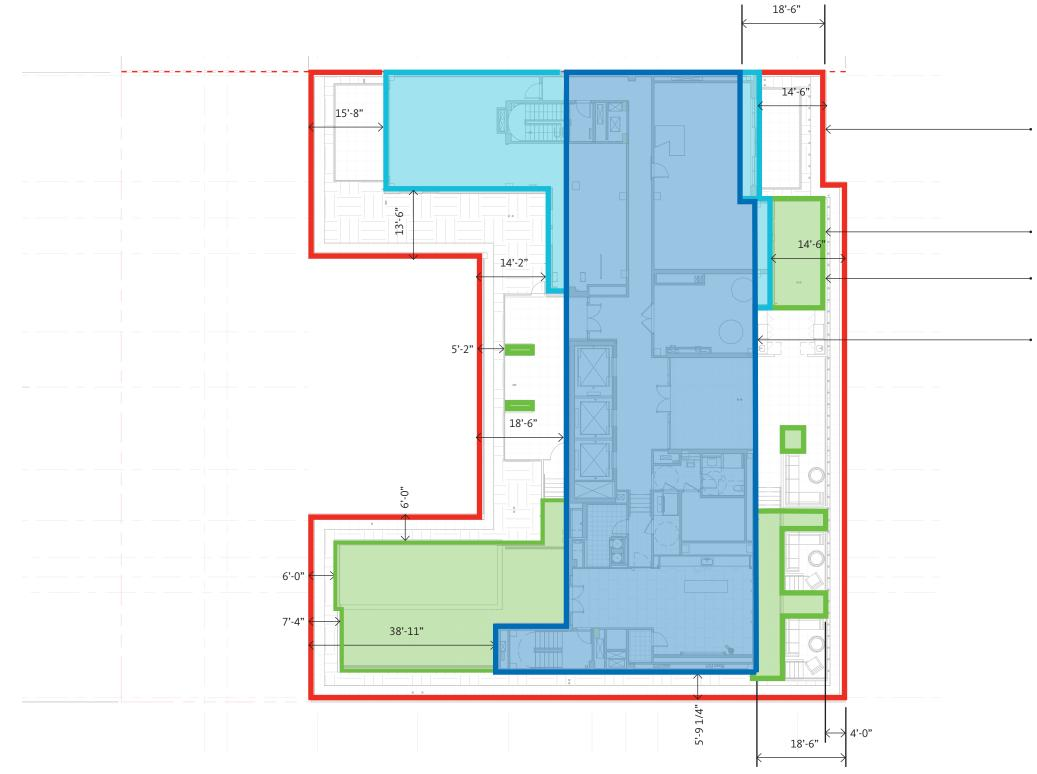
Required Green Area Ratio: 0.20 Provided in September 9, 2015 Approval: 0.20 **Provided Green Area Ratio: 0.22**

Allowable Habitable Area: 5,820 Square Feet Common Area: 1,320 Square Feet **Area Ratio: 0.22**





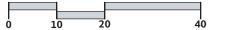
Plan Setback Diagram for Penthouse (Level 14)



Washington, DC | 07 February 2018 | 3 | ©2018 Gensler. All rights reserved.

MAIN FACADE BUILDING PARAPET (BUILDING HEIGHT) @ 163'-2"	
RAISED PLANTERS AND POOL DECK @ 165'-6"	
UNIT HEIGHT @ 176'-0"	

MAIN PENTHOUSE FACADE – @ 179'-10"

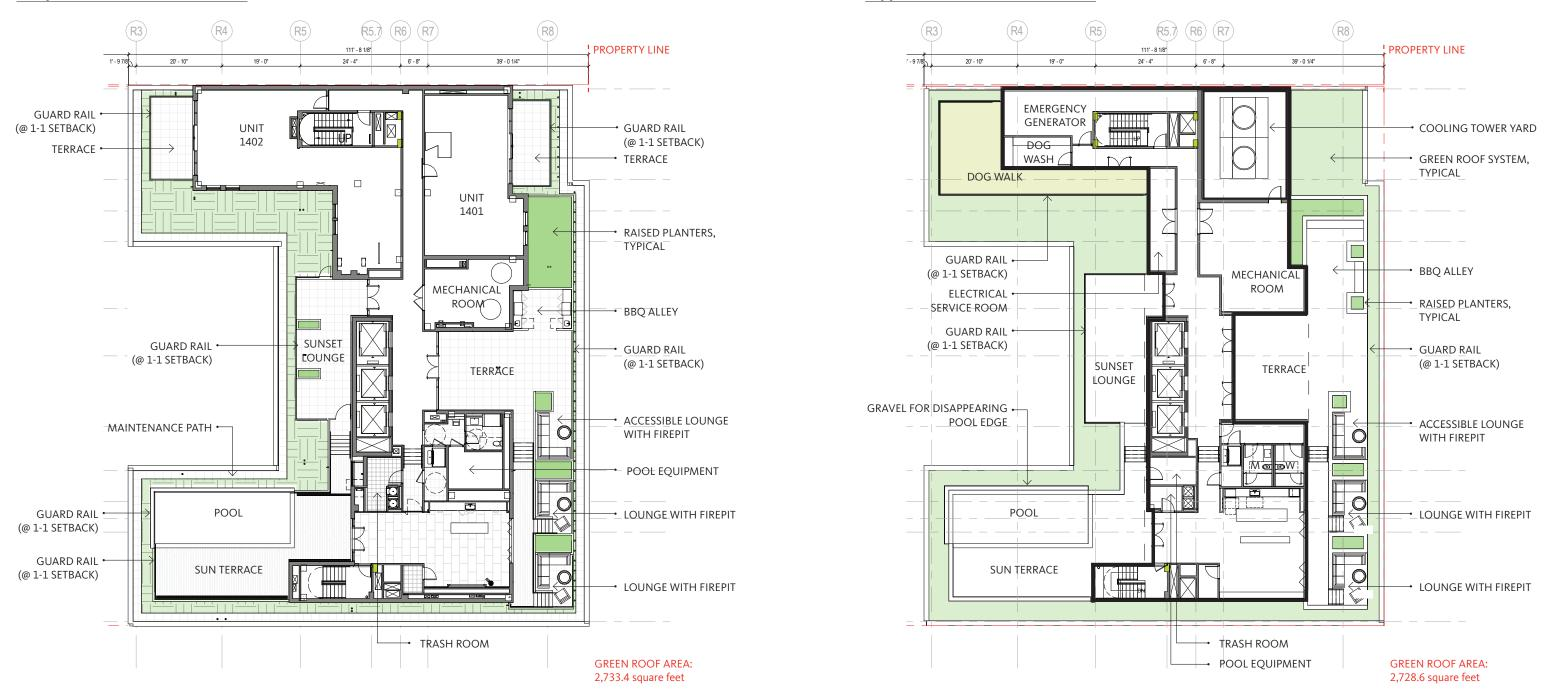






Plan Penthouse Comparison

Proposed Penthouse Plan



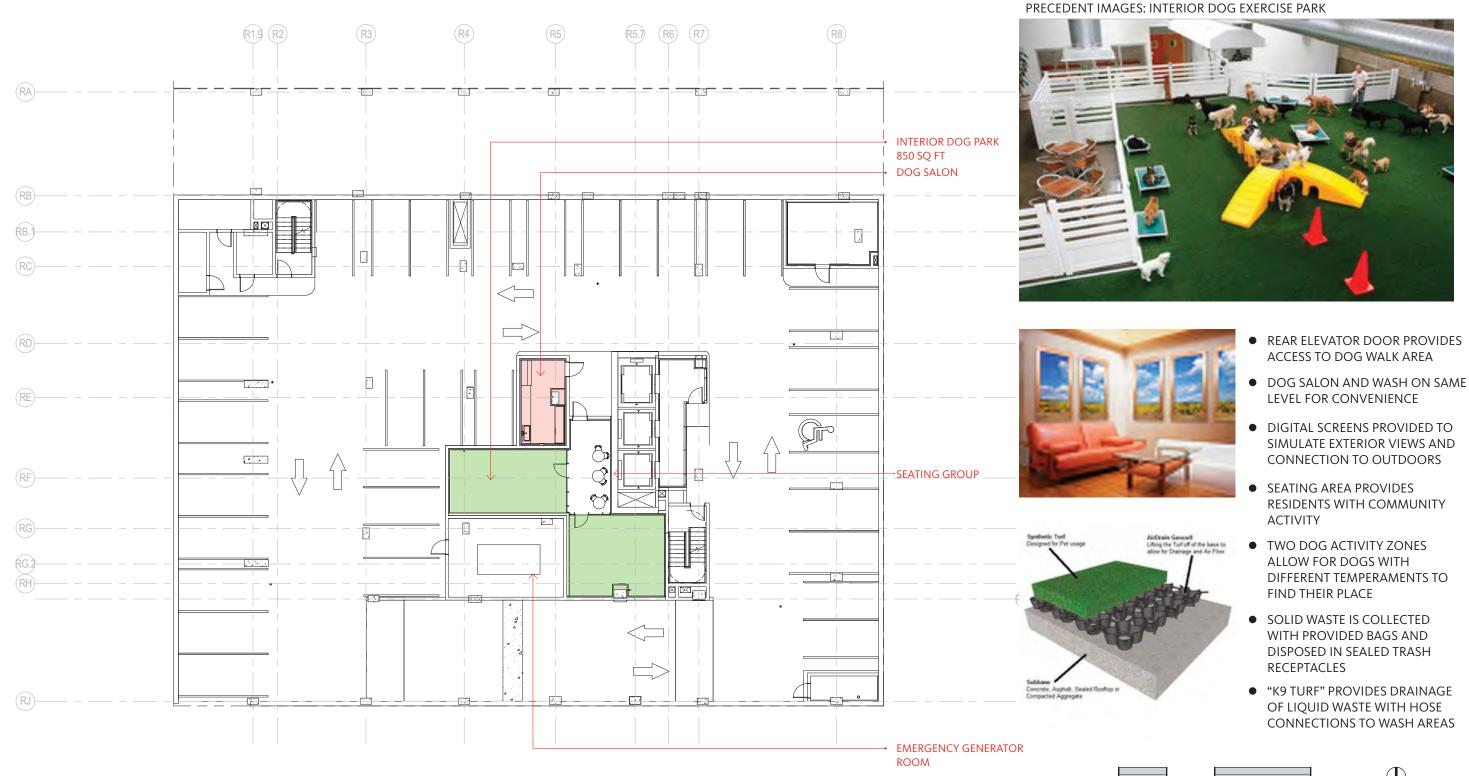
Monument Realty | 1210 Van Street Residential

Washington, DC | 07 February 2018 | 4 | ©2018 Gensler. All rights reserved.

Approved Penthouse Plan



Plan Proposed Layout Diagram for Interior Dog Walk (Lower Level 02)



- REAR ELEVATOR DOOR PROVIDES
- SIMULATE EXTERIOR VIEWS AND

- CONNECTIONS TO WASH AREAS







Rendering | Aerial Perspective at East Roof Terrace



Monument Realty | 1210 Van Street Residential

Washington, DC | 07 February 2018 | 6 | ©2018 Gensler. All rights reserved.



Rendering | Aerial Perspective at West Roof Terrace



Monument Realty | 1210 Van Street Residential

Washington, DC | 07 February 2018 | 7 | ©2018 Gensler. All rights reserved.



Rendering | Perspective Comparison

Proposed Perspective

Previous Perspective






Rendering | Perspective Comparison

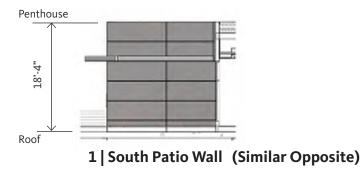
Proposed Perspective

Previous Perspective






Elevations | Penthouse Scale: 1" = 4' - 0"

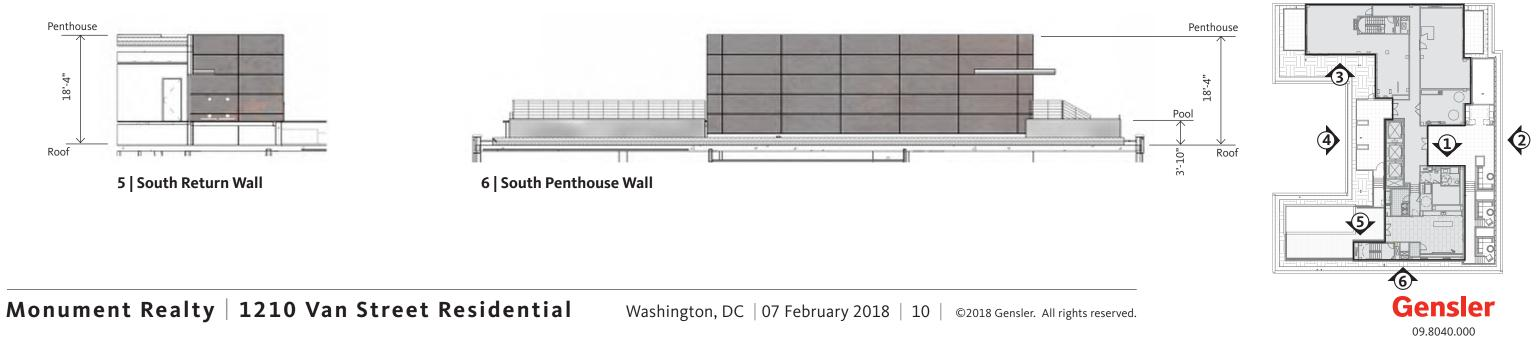






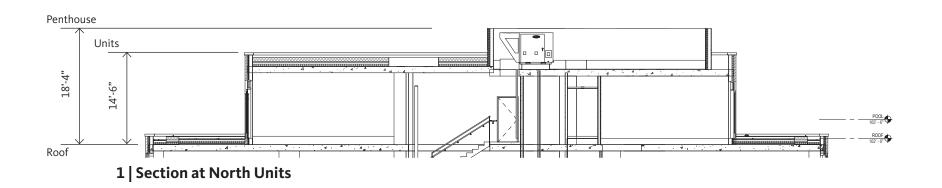


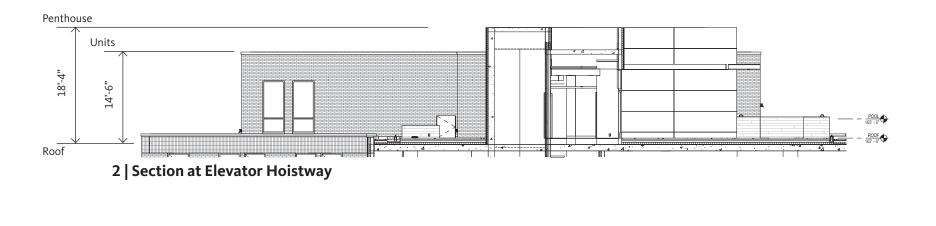


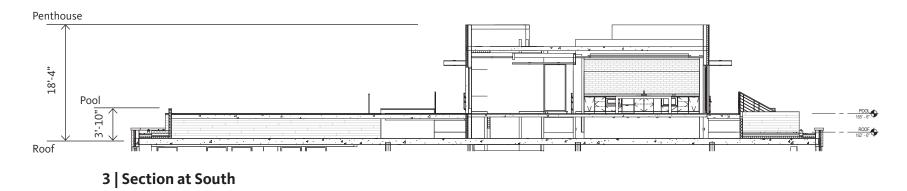


Penthouse Elevation Key Plan

Sections | Penthouse







Penthouse Section Key Plan

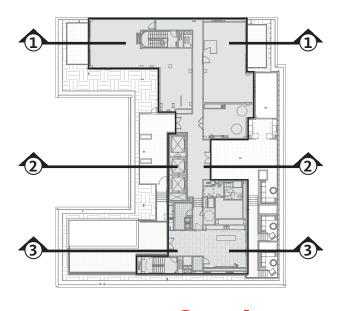




Diagram | Material Palette at Building Exterior




Brick | Manganese Artisan at Townhouses



Tile | Nox Corten at Penthouse





Glass | Windows



Material Legend:



Virginia Mist Granite (Polished)

Granite | Virginia Mist Walls and Accents

Nox Corten Tile



Aluminum Metal Panel System (Variations of Gray Tones)



Glass (Insulated Glass Units)

